## **Availability overview**


This menu item **Availability overview** shows you an overview of the availability of your hotel rooms, holiday flats and/or caravan pitches or reservations depending on the room category. The turnover per category or per product group/item is also displayed.



- 1. Enter the desired date
- 2. with **Refresh** confirm the date entry
- 3. with the help of *later* PC CADDIE jumps forward one week
- 4. with the help of today PC CADDIE jumps to today's date
- 5. Number of rooms that are unusable
- 6. Number of rooms that are not in order
- 7. The number of rooms after deducting the rooms that are unusable and not in order.
- 8. Number of rooms booked
- 9. Number of rooms on the waiting list
- 10. Number of rooms that are provisionally booked
- 11. Number of reserved rooms
- 12. the number of availabilities depending on the room category. In this example, 2 Standard single rooms, 34 + 1 Standard double room (+1 =provisional reservation) and 1 Junior Suite.
- 13. If, by mistake, a room booking is made without a room category, it will end up in the category **unknown**
- 14. Minimum and maximum number of rooms available
- Percentage of rooms with minimum and maximum occupancy

gedruckt am: 2025/06/22 13:26

## 16. Number of people staying in the house



- 1. Arrival of the number of persons
- 2. Arrival of the number of rooms
- 3. Departure of the number of persons
- 4. Departure of the number of rooms



In the section below you will find the turnover figures. Please make sure that these are displayed under the **options** are selected accordingly:

- 1. Turnover per adult, per occupied room, per available room and the total for this night
- 2. the turnover broken down by product group for this night
- 3. the turnover by article for this night

You will find these buttons on the right-hand side:

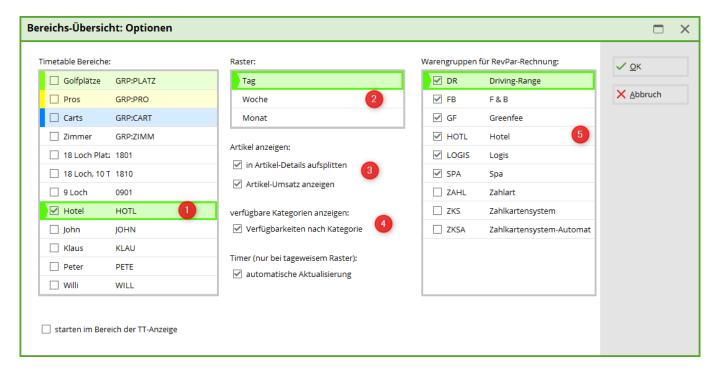


- 1. Print option for the current overview of availabilities
- 2. Export option for the overview of availabilities (as Excel file)
- 3. Setting options for the overview (please read the paragraph below **Options button**)
- 4. You reach the window *Hotel rooms*
- 5. This takes you to the window *Hotel booking list*
- 6. This takes you to the window *Hotel guests*
- 7. A new booking is created. If you had previously selected a room category, this new booking will be created immediately for this selected category.
- 8. Transfer to the Hotel Spider channel manager
- 9. You can use this button to quickly block or unblock rooms in a category for the Internet
- 10. This takes you to the hotel settings

## **Options button**

With the help of the button **Options** button to set your general view of the Availabilities overview.

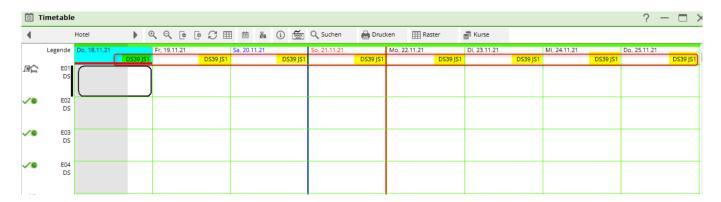
www.pccaddie.com gedruckt am: 2025/06/22 13:26



- 1. the correct timetable area HOTL should be ticked
- 2. You can switch between a daily / weekly or monthly view
- 3. the articles can be activated or deactivated
- 4. you can also deactivate the availability by category here
- 5. the respective sales display of the product groups is defined accordingly here

## Display availability in the timetable

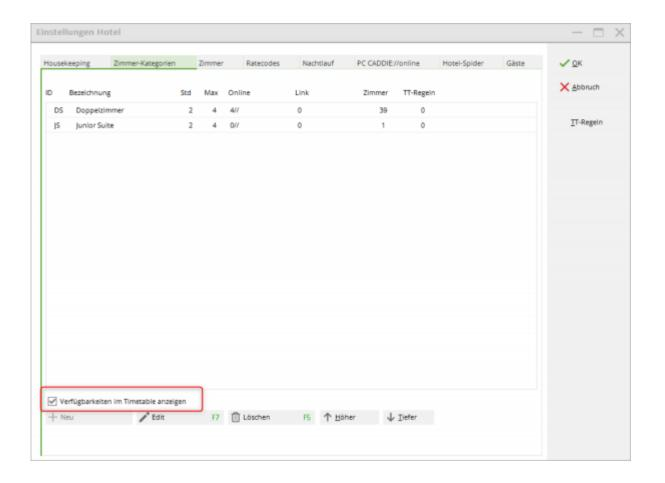
Since November 2021, it has also been possible to display availabilities in the timetable using an additional line:



In this example, there are still 39 free rooms in the DS category and 1 free room in the JS category on 18 November 2021.

This additional line is activated under the following menu item **Settings - Programme settings - Hotel interface** and the Room categories tab:

www.pccaddie.com gedruckt am: 2025/06/22 13:26



www.pccaddie.com gedruckt am: 2025/06/22 13:26